Technical Data for Alicat BIO-Series Mass Flow Meters

50 slpm of Full Scale through 500 slpm of Full Scale



Standard Specifications (Contact Alicat for available options.)

SENSOR PERFORMANCE			
Mass Flow Accuracy at calibration conditions ¹	± (0.8% of Reading + 0.2% of Full Scale)		
Accuracy for Bidirectional Meters at calibration conditions after tare	± 0.2% of full scale in addition to base accuracy (above)		
Repeatability (2σ)	± (0.2% of Reading + 0.02% of Full Scale)		
Flow Measurement Range	0.01% - 100% of Full Scale		
Temperature Sensitivity	Mass Flow Zero and Span Shift: 0.02% of Full Scale / ℃		
Pressure Sensitivity	Mass Flow Zero and Span Shift: \pm (0.08% of Reading \pm 0.02% of Full Scale) / atm		
Operating Temperature Range	-10 to 60°C (consult Alicat for expanded range)		
Temperature Accuracy	± 0.75°C		
Operating Pressure Full Scale	160 PSIA (consult Alicat for additional options)		
Pressure Accuracy	Above 1 atm: \pm 0.5% of Reading	Below 1 atm: ± 0.07 PSIA	
Typical Sensor Response Time	65 - 255 ms (Adjustable)		
Typical Warm-Up Time	<1s		

Stated accuracy is after tare under equilibrium conditions. Extreme gas behavior (especially near state boundaries) can introduce additional flow uncertainties. Consult Alicat if higher accuracy is required.

MECHANICAL			
Minimum Operating Pressure	11.5 PSIA common mode pressure (consult Alicat for lower operating pressures) Differential pressure must exceed model pressure drop, see below for details		
Maximum Operating Pressure	Damage possible above 175 PSIA common mode pressure Damage possible above 75 PSID differential pressure		
Ingress Protection IP40 (IP66 option available)			
Humidity Range	0 to 95% non-condensing		
Dimensions, pressure drop, weight, and process connection specifications are listed on mechanical drawing pages			

CONTROL AND COMMUNICATIONS			
Analog I/O	0-5 VDC Serial and Modbus RTU		
Digital I/O Options	DeviceNet, EtherCAT, EtherNet/IP, Modbus RTU over RS-232, Modbus RTU over RS-485, Modbus TCP/IP, Profibus, RS-232 Serial, RS-485 Serial		
Electrical Connection	8 pin M12 or Protocol Dependent		
Power Requirements ²	12-24 VDC, 325 mA min.		
Data Update Rate ²	Serial: 40 Hz at 19200 baud	Analog: 1000 Hz	
Display Update Rate	10 Hz		
Analog Signal Accuracy	± 0.1% of Full Scale additional uncertainty		

² Consult the individual operating bulletins for specific industrial protocol power requirements and data transmission specifications.

FEATURES		
STP Reference Conditions	25°C and 1 atm (Default), user configurable	
NTP Reference Conditions	0°C and 1 atm (Default), user configurable	
Color TFT Display with integrated touchpad	Simultaneously displays Mass Flow, Volumetric Flow, Pressure and Temperature	
Gas Select™	98 user selectable gases stored internally. Each gas optimized to match NIST's REFPROP 10 gas property calculations across the operating temperature and pressure ranges for highest accuracy.	
COMPOSER™	Allows 20 user definable gas mixes Up to 5 constituent gases per mix, down to percentages of 0.01%	

Wetted Materials

FLOW BODY WETTED MATE	RIALS
316L Stainless Steel, USP VI FDA Certified V	iton Elastomers

ASME BPE-2016 Compliance Requires Sensor A Each meter has 2 parts: Flow body and Sensor

OPTION	SENSOR WETTED MATERIALS
Α	316L Stainless Steel
В	Polyamide, Alumina, Ceramic, Glass, Gold, Silicon, Nylon, Delrin, Heat Cured Epoxy, RTV, Silicone

DOC-SPECS-BIOM-HIGH 1 REV 0, July 19, 2019

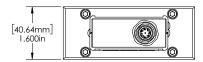
Product Mechanical Drawings and Dimensions

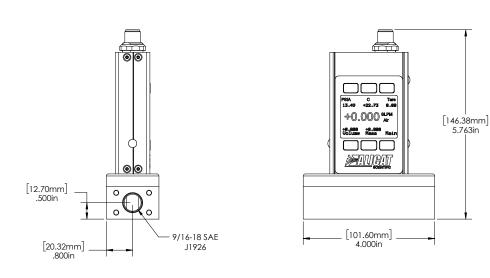


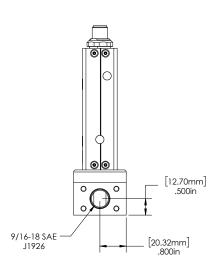
BIO-Series

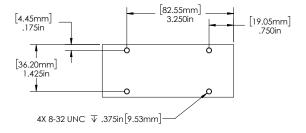
0 – 50 slpm

0 - 100 slpm









Flow Range Specific Specifications

FULL SCALE FLOW MASS METER	PRESSURE DROP AT FS FLOW (PSID) VENTING TO ATMOSPHERE ³	APPROXIMATE WEIGHT	MECHANICAL DIMENSIONS ⁴	PROCESS CONNECTIONS⁵
50 slpm	2.0	2.4 lb	5.8"H x 4.0"W x 1.6"D	%6-18 SAE6
100 slpm	2.5		5.6 ПХ4.U W X I.O D	Female

- 3 Lower Pressure Drops Available, please see our WHISPER-Series mass flow controllers at www.alicat.com/whisper.
- 4 See drawings for metric equivalents.
- $5 \quad \text{Compatible with Swagelok} \ \text{tube, Parker} \ \text{\'e}, face seal, push connect and compression adapter fittings. VCR and SAE connections upon request.}$

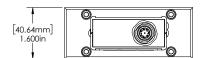
Product Mechanical Drawings and Dimensions

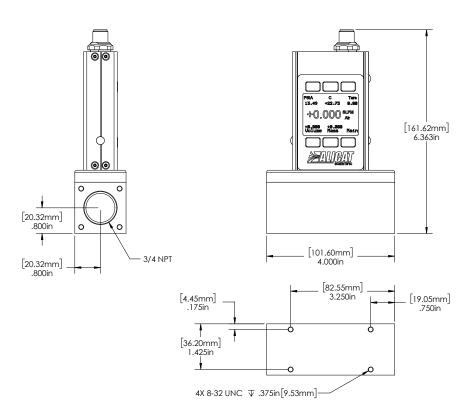


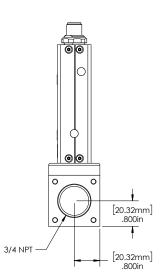
BIO-Series

0 – 250 slpm

0 - 500 slpm







Flow Range Specific Specifications

FULL SCALE FLOW MASS METER	PRESSURE DROP AT FS FLOW (PSID) VENTING TO ATMOSPHERE ³	APPROXIMATE WEIGHT	MECHANICAL DIMENSIONS ⁴	PROCESS CONNECTIONS⁵
200 slpm	2.1	3.5 lb	6.4"H x 4.0"W x 1.6"D	7/8-14 SAE10
500 slpm	4.0		0.4 N X 4.0 W X 1.0 D	Female

- ${\tt 3} \quad {\tt Lower \ pressure \ drops \ available, \ please \ see \ our \ WHISPER-Series \ mass \ flow \ controllers \ at \ www.alicat.com/whisper.}$
- 4 See drawings for metric equivalents.
- $5 \quad \text{Additional process connections available on request. Consult Alicat for more information}.$



